
TLS-MT20 48V magnetic track system







TLS-MT20 Series

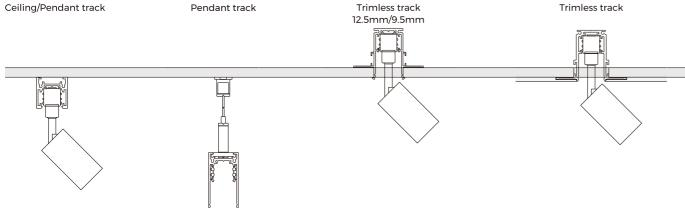
TLS-MT20 is a DC48V magnetic track system of 20mm width. Its magnetic design offers great DIY convenience to flexibly combine linear modules, spotlights, pendant lights and decorative neon flex in one system, achieving all your lighting demands like basic flood lighting, accent lighting or decorative lighting, suitable for residential villas, hotel clubs, entertainment venues or commercial exhibitions, etc.



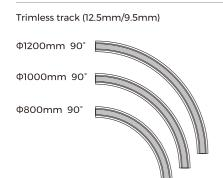
System overview

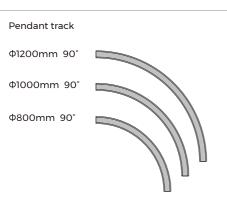
Straight track

Ceiling/Pendant track

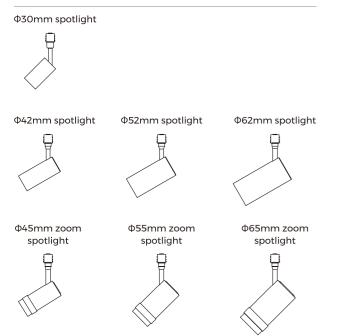


Curve track



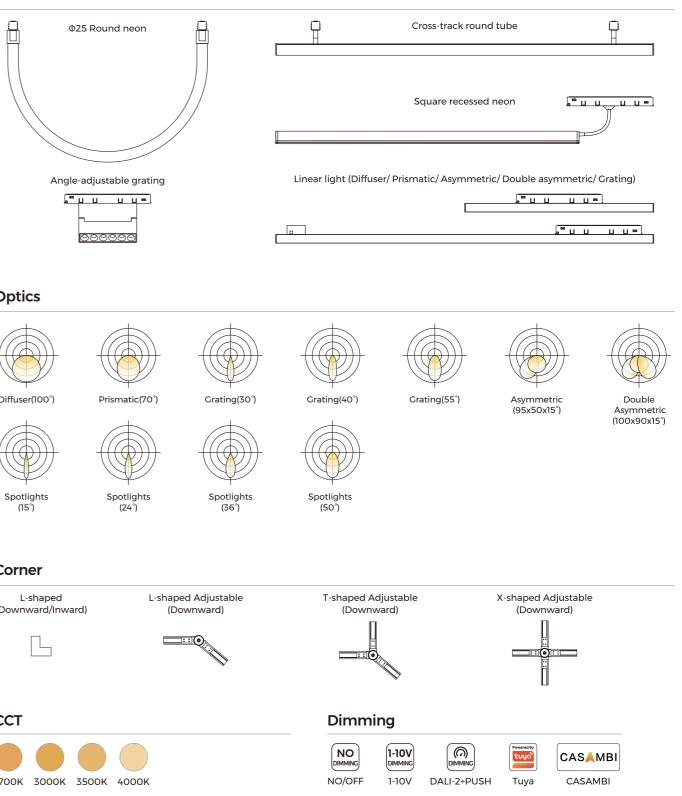


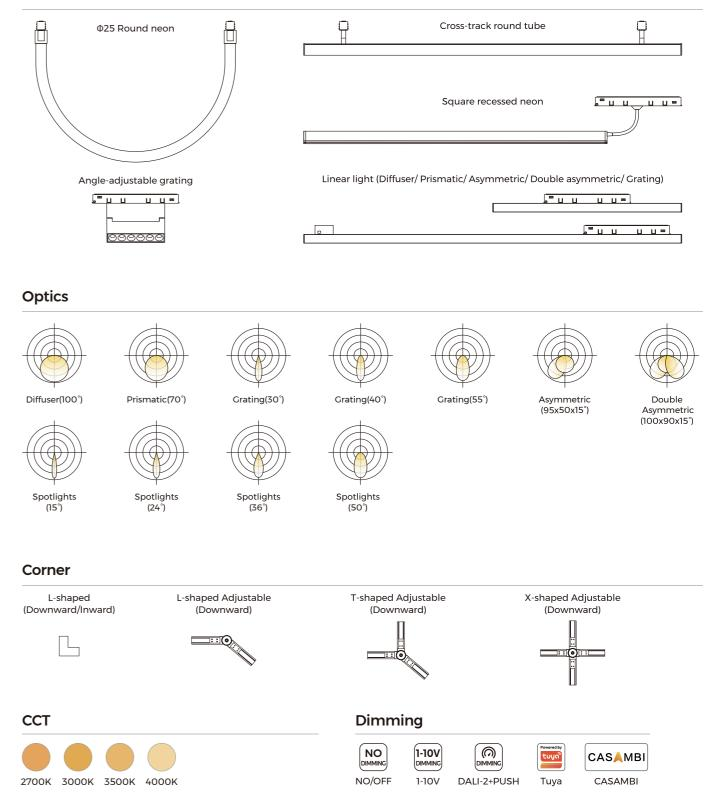
Spotlight Module

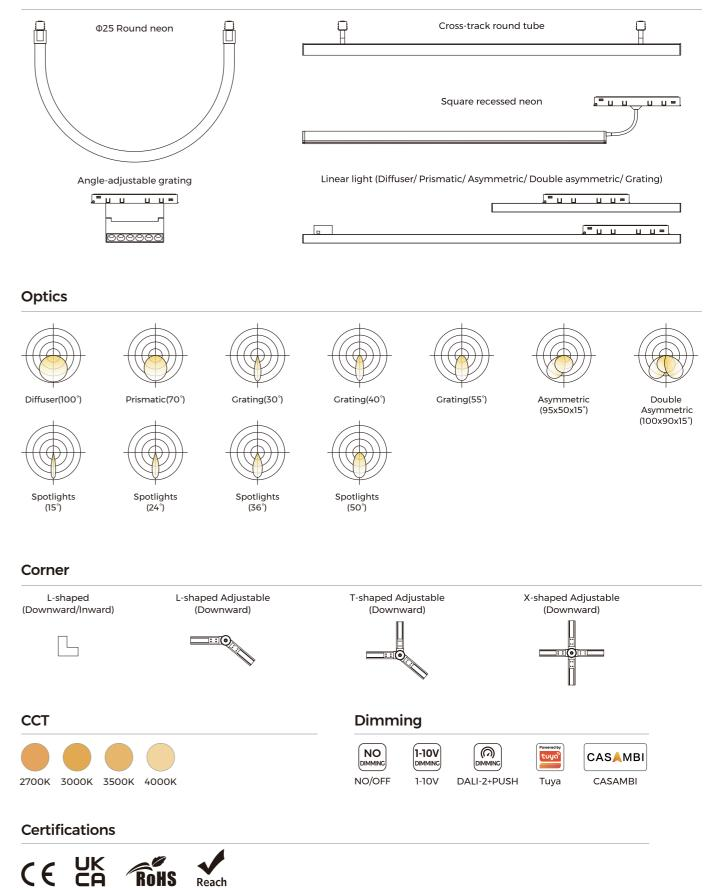


Decorative Module Sunset light Waterdrop Sphere φ30mm Round Φ30mm Φ50mm light light tube light spotlight spotlight P -

Linear Module



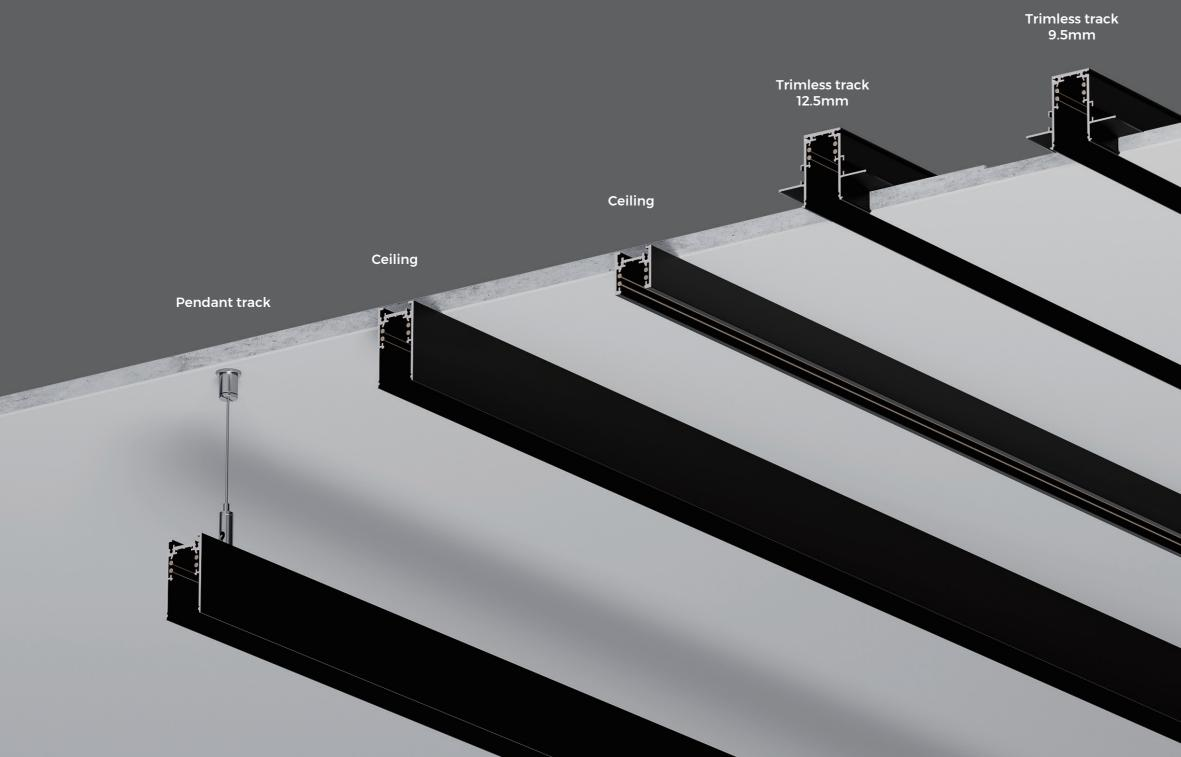




Type of track


Straight track

It supports including pendant, ceiling and recessed installation, can be flexibly chosen to fit all kinds of practical needs.



○ | Type of track

Trimless track





Variety of designs

Straight lines and curves shuttle freely to realize various shapes and designs.



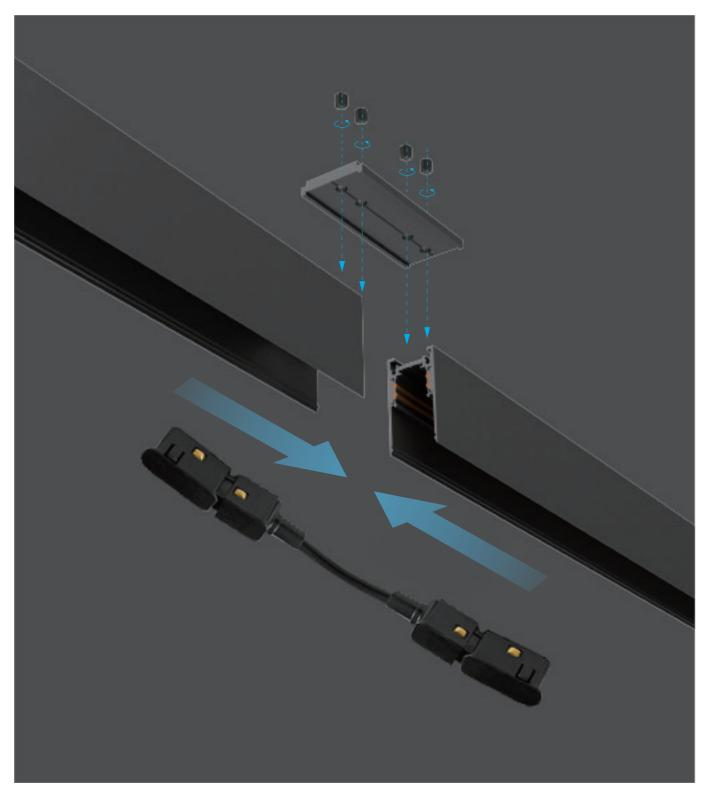





Track splicing

Easy splicing

Very convenient and efficient in track splicing






→ F | Track splicing


Standard connector

13 finished accessories, no need to cut, can achieve seamless splicing



Straight corners

L-shaped, T-shaped and X-shaped corners can be realized, and the angle can be adjusted to achieve more possibilities.





Corner accessory

Five finished accessories, no cutting required Seamless splicing, excellent aesthetics





Easy installation



DIY combination of modules

Easy installation, pre-embed track and attach modules in seconds magnetically. Modular system, satifies various lighting demands. Movable and angle adjustable, add flexibility to light designs. Low-voltage, safe to touch and use. 

🛞 | Easy installation

Linear-grille modules

Move close, get attracted instantly





3CCT Dial-switch 3000 3800 5000 K K K

All-metal housing Minimalist appearance







Adaptive Voltage24-48V

24V Magnetic Track



48V Magnetic Track

Systematic lighting, Effortless assembly

Straight Track

Ceiling / Pendant track



TLS-MS2XO (X:1/2/3 M)	Rated current:	12A
Installation: Ceiling / Pendant	Operating Voltage	Maximum
Material: AL6063-T5	Voltage	power
Coating: Black	24V	300W
Size: 27.3×27.3×1000/2000/3000mm	48V	580W

Trimless recessed track



TLS-MR2X0(A) (X:1/2/3 M) 9.5mm gypsum board

9.5mm gypsum board	Rated current:	12A
Installation: Trimless recessed	Operating Voltage	Maximum
Material: AL6063-T5	Voltage	power
Coating: Black	24V	300W
Size: 64×46.5×1000/2000/3000mm	48V	580W





TLS-MH2X0 (X:1/2/3 M) Installation: Ceiling / Pendant Material: AL6063-T5 Coating: Black Size: 27.2×52×1000/2000/3000mm

Rated current: 12A		
	Operating Voltage	Maximum power
	24V	300W
	48V	580W



TLS-MR2X0(B) (X:1/2/3 M) 12.5mm gypsum board

	R
Installation: Trimless recessed	
Material: AL6063-T5	

Coating: Black Size: 64×46.5×1000/2000/3000mm

Rated current: 12A Maximum Operating Voltage power 24V 300W 580W 48V

TLS-MR2X0(C) (X:1/2/3 M) plastered

Installation: Trimless recessed
Material: AL6063-T5
Coating: Black
Size: 64×46.5×1000/2000/3000mm

Rated current: 12A		
	Operating Voltage	Maximum power
	24V	300W
h	48V	580W

Curve track

TLS-MH208A90

Coating: Black

Operating Voltage

24V 48V

Material: AL6063-T5

Rated current: 7.5A

Installation: Ceiling / Pendant

Ceiling / Pendant track





TLS-MH210A90 Installation: Ceiling / Pendant Material: AL6063-T5 Coating: Black Rated current: 7.5A

Operating Voltage	N
24V	
48V	
с: одо го ф	100

Size: 27.2×52×¢1000mm, 90°

Trimless track (9.5mm gypsum board)

Size: 27.2×52×0800mm, 90°



Maximum

power

180W

360W

TLS-MR210A90(A)

Coating: Black

TLS-MR208A90(A) Installation: Trimless recessed Material: AL6063-T5 Coating: Black . . . Datas

Rated current:	7.5A
Operating Voltage	Maximum power
24V	180W
48V	360W

Size: 52×46.5×0800mm, 90°

Rated current:	7.5A
Operating Voltage	М
24V	
48V	

Size: 52×46.5×Φ1000mm, 90°

Trimless track (12.5mm gypsum board)



TLS-MR208A90(B) Installation: Trimless recessed Material: AL6063-T5 Coating: Black Rated current: 7.5A

Operating Voltage	Maximum power
24V	180W
48V	360W

Size: 52×46.5×0800mm, 90°

TLS-MR210A90(B)

Installation: Trimless recessed Dated current: 75A

Rated current: 7.5A	
Operating Voltage	Maximum power
24V	180W
48V 360W	
Sizo, 52x/6 5x01000mm 00°	

Size: 52×46.5×01000mm, 90°

Material: AL6063-T5 Coating: Black

Easy installation





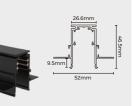




TLS-MH212A90 Installation: Ceiling / Pendant Material: AL6063-T5 Coating: Black Rated current: 7.5A Maxi

Operating Voltage	power
24V	180W
48V	360W

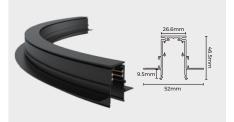
Size: 27.2×52×Ф1200mm, 90°



Installation: Trimless recessed Material: AL6063-T5

4	l		

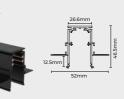
Maximum power
180W
360W
000 mm 90°

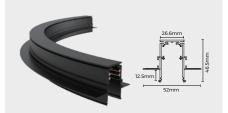


TLS-MR212A90(A) Installation: Trimless recessed Material: AL6063-T5 Coating: Black Rated current: 7.5A

Operating Voltage	Maximum power
24V	180W
48V	360W

Size: 52×46.5×Φ1200mm, 90°





TLS-MR212A90(B) Installation: Trimless recessed Material: AL6063-T5 Coating: Black Rated current: 7.5A

Operating Voltage	Maximum power
24V	180W
48V	360W

Size: 52×46.5×Φ1200mm, 90°

Track accessories

Electrical connection accessory



Power feeder of track Model: TLS-M261 Size: L147×W19×H17.3mm Applicable model: All staight track

End cap



Model: EC-MH20 Material: Aluminum Size: L52×W27.2×H5.5mm Applicable model: TLS-MH2X0

Intallation accessory



Track bind cover Model: CV-M20FB Material: PVC Size: L1000×W25.7×H5.6mm Applicable model: All staight track



I-shaped electrical connector (recessed type) Model: TLS-M265 Size: L70°W11.5°H2.1mm(Splicing bar) L78×W19×H17mm(Power feeder) Applicable model: TLS-MR2X0A TLS-MR2X0B TLS-MR2X0C

Model: EC-MR20

Ceiling accessory

Size: L67.5×W31.5×H7.5mm

Applicable model: TLS-MS2X0

TLS-MH2X0

Model: TLS-M271

Material: SPCC

Material: Aluminum

Size: L46.5×W27.5×H5.5mm

Applicable model: TLS-MR2X0(A)

TLS-MR2X0(B)

TLS-MR2X0(C)



I-shaped electrical connector (Surface) Model: TLS-M266 Size: L55×W22×H4.3mm(Splicing bar) L78×W19×H17mm(Power feeder) Applicable model: TLS-MS2X0 TLS-MH2X0



Electrical connector Model: TLS-M264 Size: L147×W19×H17.3mm Applicable model: All staight track corner



Model: EC-MS20 Material: Aluminum Size: L27.6×W27.5×H2.5mm Applicable model: TLS-MS2X0



Pendant accessory Model: TLS-M272 Material: AL6063-T5 Size: L30×W22×H4.3mm Applicable model: TLS-MS2X0 TLS-MH2X0



Ceiling screw Model: CL-01 Material: Fe Size: M3.5×40mm Applicable model: TLS-MR2X0(A) TLS-MR2X0(B) TLS-MR2X0(C)

Power supply



Magnetic power Model: MT20-HDRV100H48S-M Size: L248×W22.5×H46mm Input voltage: 220-240VAC Output: DC48V Power: 100W Applicable model: All staight track



Magnetic power Model: MT20-HDRV200H48S-M Size: L305×W22.5×H46mm Input voltage: 220-240VAC Output: DC48V Power: 200W Applicable model: All staight track

Corner accessory





L-shaped (Downward) Model: L90-MR20(A) Material: AL6063-T5 Size: L95×W95×H46.5mm Applicable model: TLS-MR2X0(A)

L-shaped (Inward) Model: L90N-MR20(A) Material: AL6063-75 Size: L80×W80×H64mm

Applicable model: TLS-MR2X0(A)



L-shaped (Downward) Model: L90-MR20(C) Material: AL6063-T5 Size: L95×W95×H46.5mm Applicable model: TLS-MR2X0(C)



Model: L90N-MR20(C) Material: AL6063-T5 Size: L80×W80×H64mm Applicable model: TLS-MR2X0(C)

L-shaped (Inward)

Model: L90N-MH20

Material: AL6063-T5

Size I 80×W80×H272mm

Applicable model: TLS-MH2X0



L-shaped (Downward) Model: L90-MH20 Material: AL6063-T5 Size: L50×W50×H52mm Applicable model: TLS-MH2X0



X-shaped Adjustable (Downward) Model: X90-MH2O(A) Material: AL6063-T5 Size: L120×W120×H52mm Applicable model: TLS-MH2X0

CASAMBI Control Model: 1200EN1812-CAS-W0-BLDAV48 Size :142.6*18*58.1mm Input voltage :48VDC Output signal:DALI Output DALI Max.current:180mA Control devices:≤64



Power supply

Model: BN-V48-100P Size: L350×W30×H18mm Input voltage: 220-240VAC Output: DC48V Power: 100W Applicable model: All track



Power supply Model: BN-V48-250P Size: L400×W40×H22mm Input voltage: 220-240VAC Output: DC48V Power: 250W Applicable model: All track



L-shaped (Downward) Model: L90-MR20(B) Material: AL6063-T5 Size: L95×W95×H46.5mm Applicable model: TLS-MR2X0(B)



L-shaped (Downward) Model: L90-MS20 Material: AL6063-T5 Size: L50×W50×H27.3mm Applicable model: TLS-MS2X0



L-shaped Adjustable (Downward) Model: L90-MH20(A) Material: AL6063-T5 Size: L120×W27.2×H52mm Applicable model: TLS-MH2X0



L-shaped (Inward) Model: L90N-MR20(B) Material: AL6063-T5 Size: L80×W80×H64mm Applicable model: TLS-MR2X0(B)



L-shaped (Inward) Model: L90N-MS20 Material: AL6063-T5 Size: L50×W50×H27.3mm Applicable model: TLS-MS2X0



T-shaped Adjustable (Downward) Model: T90-MH20(A) Material: AL6063-T5 Size: L120×W60×H52mm Applicable model: TLS-MH2X0

Systematic lighting, Effortless assembly

ECO Straight Track

Ceiling / Pendant track

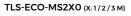




26.4mm


50mm

_ _ .



	Rated current: 7.5A		
Installation: Ceiling / Pendant	Operating	Maximum	
Material: AL6063-T5	Voltage	power	
Coating: Black	24V	180W	
Size: 26.4×27.5×1000/2000/3000mm	48V	360W	

Trimless recessed track

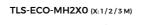


TLS-ECO-MR2X0 (X:1/2/3 M) 3mm gypsum board

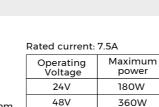
	Rated current: 7.5A		
Installation: Trimless recessed	Operating Voltage	Maximum	
Material: AL6063-T5	Voltage	power	
Coating: Black	24V	180W	
Size: 50×54×1000/2000/3000mm	48V	360W	

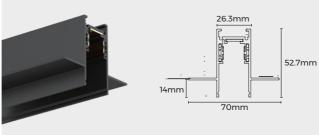
Opening Size: 30×1000/2000/3000mm





Installation: Ceiling / Pendant Material: AL6063-T5 Coating: Black Size: 26.4×54×1000/2000/3000mm





TLS-ECO-MR2X0(A) (X:1/2/3 M) 12.5mm gypsum board

nstallation: Trimless recessed
1aterial: AL6063-T5

essed	Rated current: 7.5A		
	Operating Voltage	Maximum power	
	24V	180W	

48V

360W



Track accessories

Electrical connection accessory





L-shaped (Downward) Model: L90-ECO-MH20 Material: PC Size: L99.5×W99.5×H46mm Applicable model: TLS-ECO-MH2X0 TLS-ECO-MR2X0 TLS-ECO-MR2X0(A)

L-shaped (Downward) Model: L90-ECO-MS20 Material: PC Size: L99.5×W99.5×H21mm Applicable model: TLS-ECO-MS2X0

ECO End cap





Model: EC-ECO-MH20 Material: PC Size: L52×W26×H6.3mm Applicable model: TLS-ECO-MH2X0 TLS-ECO-MR2X0 TLS-ECO-MR2X0(A)

Model: EC-ECO-MS20 Material: PC Size: L26.5×W21.2×H6.8mm Applicable model: TLS-ECO-MS2X0

Intallation accessory



Pendant accessory

Model: TLS-ECO-M280 Material: AL6063-T5 Size: L33×W22.6×H2000mm Applicable model: TLS-ECO-MS2X0 TLS-ECO-MH2X0



Installation: Trimless recessed	
Material: AL6063-T5	
Coating: Black	

Size: 70×52.7×1000/2000/3000mm Opening Size: 30×1000/2000/3000mm



L-shaped (Downward) Model: L90-ECO-M281 Material: PC Size: L143×W16.2×H17mm Applicable model: TLS-ECO-MH2X0 TLS-ECO-MR2X0 TLS-ECO-MR2X0(A) TLS-ECO-MS2X0

Spotlights module



MT20SZ-45 Ф45mm zoom spotlight



MT20SZ-55 Ф55mm zoom spotlight



MT20SZ-65 Ф65mm zoom spotlight








Zoom Spotlight



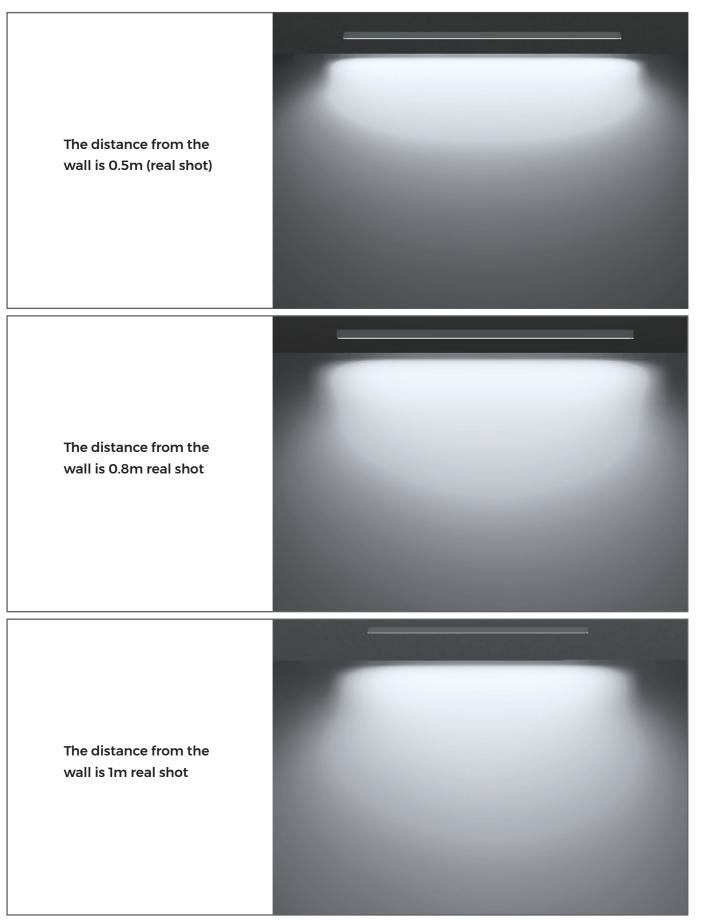
🛞 | Easy installation

Linear module



🔒 | Easy installation


Wall washer



Grating



Diffuser







Prismatic



Asymmetric




Double Asymmetric




Block Frosted




















Decorative light module

MT2OSS Sunset light






MT20I-50 Φ50mm spotlight


MT20IW

Waterdrop light










Intelligent control

CASAMBI Dimming



Bluetooth Dimming

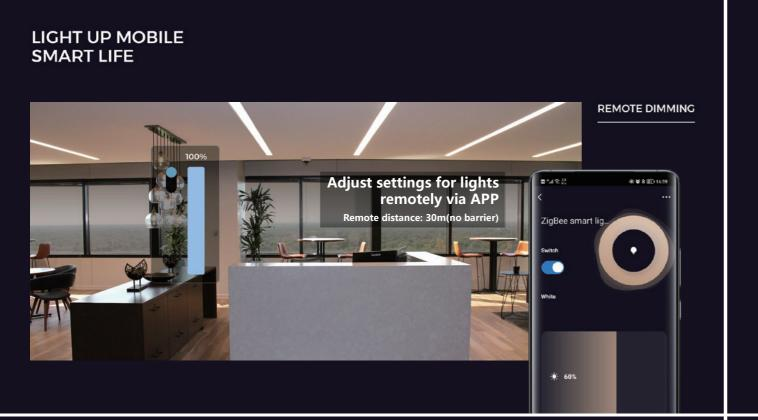


Brightness Remote

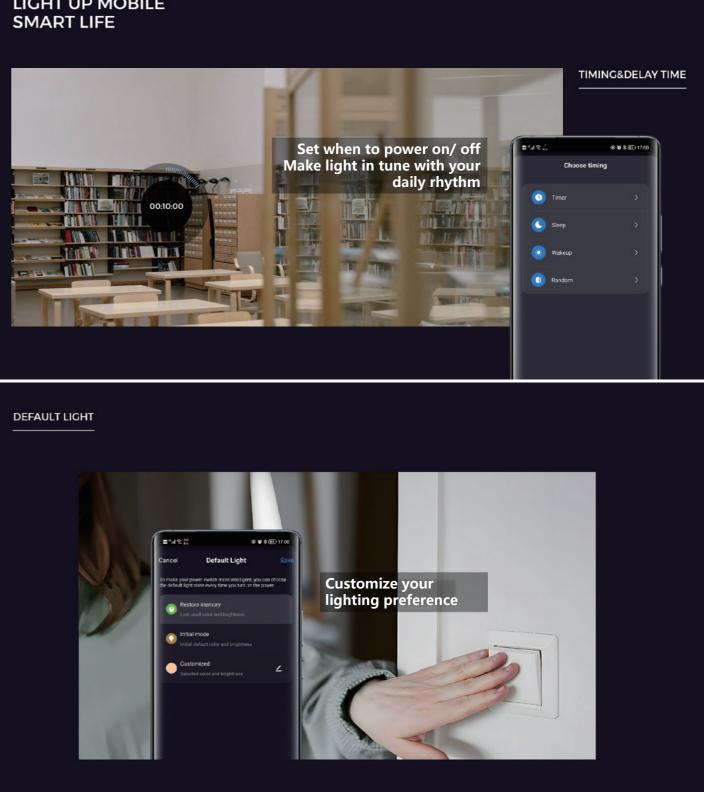
Adjustment

🕞 | Intelligent control

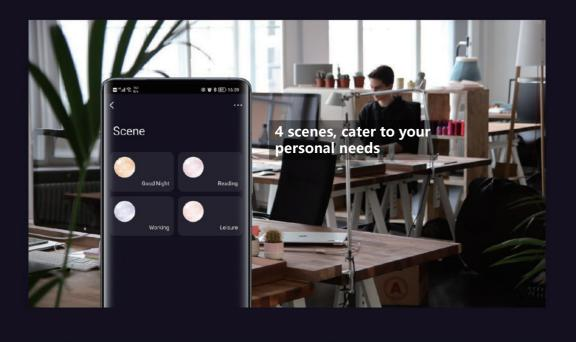


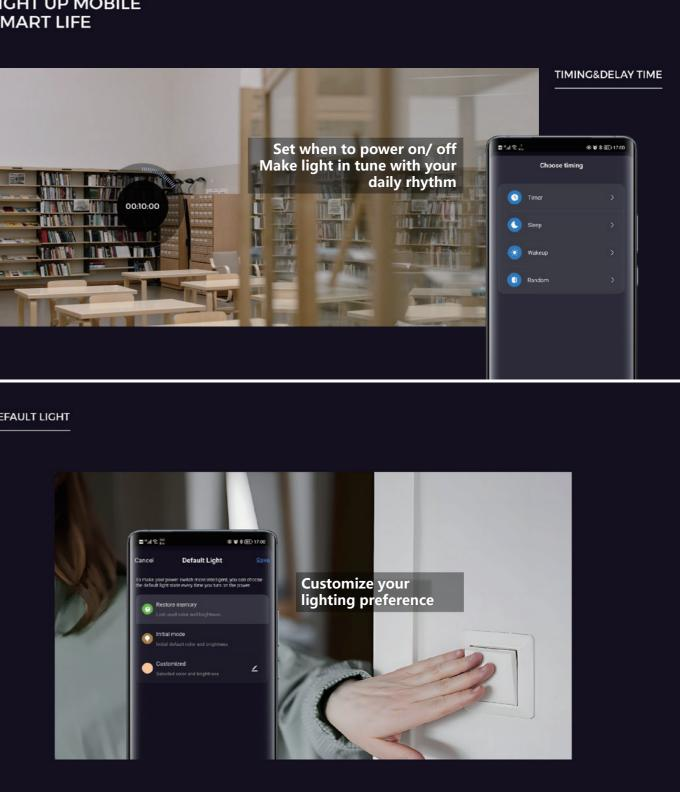


LIGHT UP MOBILE



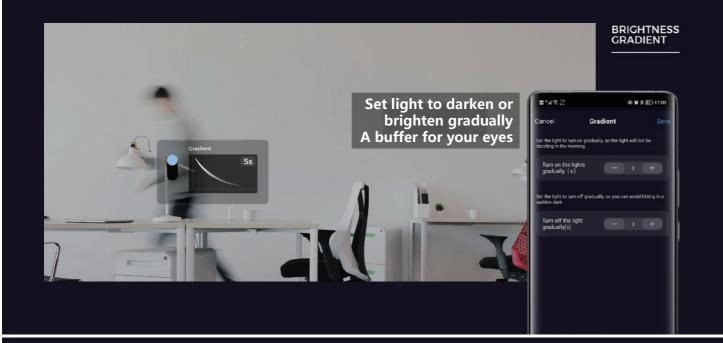
LIGHT SCENE



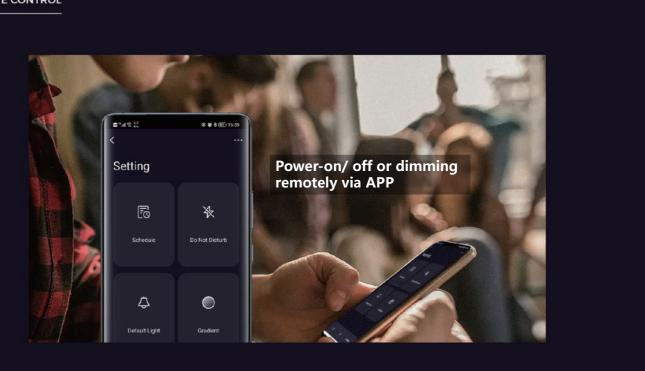




LIGHT UP MOBILE SMART LIFE



REMOTE CONTROL



DO NOT DISTURB









